

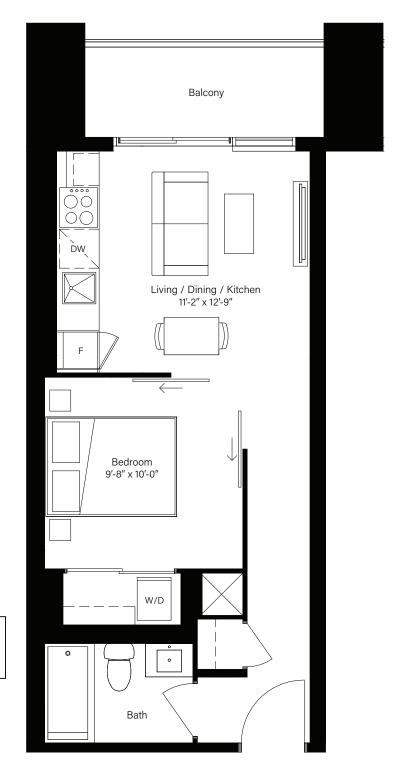
CITY

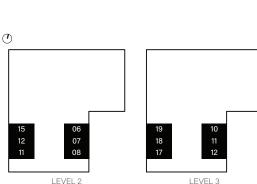
**CENTRE** 


### **TOWER 2**

# PCC2-446 1 BEDROOM

446 SQ. FT.









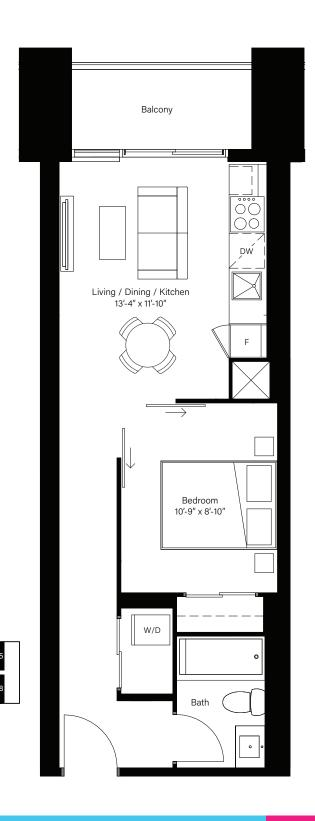





### **TOWER 2**

# PCC2-476 1 BEDROOM

476 SQ. FT.







LEVEL 2

 $\bigcirc$ 



LEVEL 3



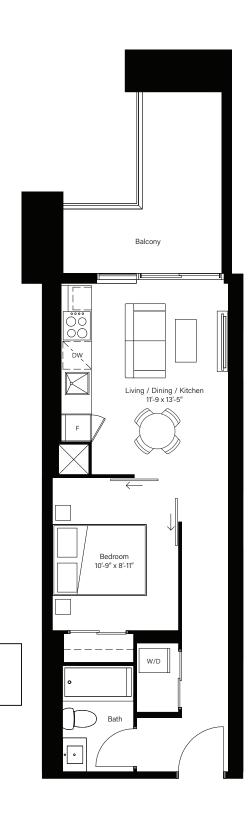


**CENTRE** 

### **TOWER 2**

## PCC2-495 1 BEDROOM

495 SQ. FT.





LEVEL 2

 $\bigcirc$ 



LEVEL 3



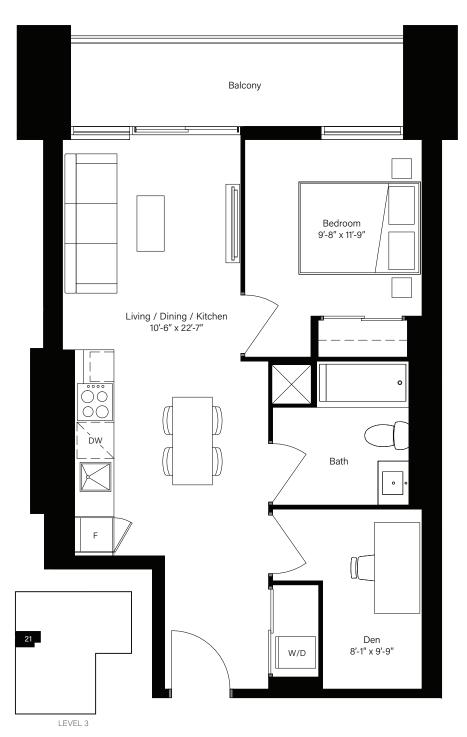


### **TOWER 2**

## PCC2-600 1 BEDROOM + DEN

600 SQ. FT.

#### PICKERING CITY CENTRE





LEVEL 2

 $\bigcirc$ 

17



